

In situ U-Pb isotopic dating method on titanite, and application to determine REE-Fe-Cu mineralization age of the Sin Quyen deposit, Lao Cai province



Dac Xuan Ngo 1,* , Son Hai Trinh 2 , Tin Duc Quach 2 , Hung The Khuong 1 , Thu Thi Le 1 , Thoa Thi Hoang 1 , Giang Hoang Phan 3

¹ Hanoi University of Mining and Geology, Hanoi, Vietnam

² The Vietnam Institute of Geosciences and Mineral Resources, Hanoi, Vietnam

³ The Radioactive and Rare Minerals Division, Hanoi, Vietnam

ARTICLE INFO

ABSTRACT

Article history: Received 28th July 2023 Revised 04th Nov. 2023 Accepted 29th Nov. 2023

Keywords: Lao Cai, Sin Quyen deposit, Titanite U-Pb dating.

Titanite (CaTiSiO₅) is an important common accessory mineral in hydrothermal deposits, with appreciable amounts of U and Th incorporated into their structures for age dating. Titanite crystals are usually larger than zircon and monazite and may have zoning in texture and geochemistry which represent different parageneses likely related to multiple hydrothermal or mineralization events. In line with the development of laser ablation inductively coupled plasma mass spectrometry (LA-ICP-MS) that has high sensitivity and spatial resolution, in-situ U-Pb isotopic dating method on titanite has become a powerful tool to investigate the ages of different zones from a mineral. Titanite typically accommodates a significant amount of Rare Earth Elements (REEs) and High Field Strength Elements (HFSEs) and the titanite generated from different origins exhibits distinct trace element geochemistry. Therefore, the trace element geochemistry of titanite can serve as an indicator of its formation environment. Titanite occurred in different mineralization stages of the Sin Quyen deposit, making it a suitable mineral for investigating the timing of mineralization. In this paper, we present the U-Pb age of titanite from different stages of the Sin Quyen deposit used to constrain the timing and origin of such events. The hydrothermal titanites are dated by in situ LA-ICP-MS technique and have U-Pb ages of 873±12 Ma and 844±12 Ma which indicate two mineralization/hydrothermal events at the same time, respectively. These ages from the Sin Quyen deposit are well correlated with regional tectonothermal events during the long-lived Neoproterozoic subduction in the western Yangtze Block.

Copyright © 2023 Hanoi University of Mining and Geology. All rights reserved.

1. Introduction

The Iron Oxide Copper Gold (IOCG) deposits have a protracted mineralization history because multiple tectono-thermal events occurred in most Precambrian IOCG provinces (Barton, 2014). Some IOCG deposits have endured several temporally discrete mineralization events leading to geochronological analyses that may not be able adequatelv distinguish such multiple to hydrothermal events. Therefore, in order to obtain well-constrained mineralization ages, particularly for deposits formed in complex geological environments, it is necessary to date minerals that record different hydrothermal or metamorphic episodes. Dating minerals formed from different stages is important for the understanding of the historical metallogeny in correlation with regional tectono-thermal events. Like zircon, titanite can contain considerable amounts of U and has high closure temperatures of up to 700°C, but it is more susceptible to hightemperature hydrothermal alteration than zircon (Li et al., 2010). Titanite is widely distributed in the Sin Quyen deposit, which is why it is very suitable for dating in this case. Nevertheless, the issue that titanite commonly incorporates nonnegligible common Pb makes it difficult to vield a concordant age (Frost et al., 2001). Besides, owing to a lack of universal high-quality titanite standard for in-situ laser ablation-inductively coupled plasma mass spectrometry (LA-ICP-MS) dating, many laboratories use zircon as an external standard and some use raster scan mode instead of spot mode to reduce the matrix effect during laser ablation may have little effect to the age obtained (Storey et al., 2006). However, recent cross-calibration with other titanite standards demonstrates that MKED1 can be used as a primary standard for determining U-Pb ages of titanite ranging in age from Precambrian to Neogene. Simultaneously, MKED1 may also be used as a standard for in situ trace element microanalysis on the provision that locations for sampling analytical are selected with consideration to grain-scale elemental zoning (Spandler et al., 2016). Therefore, in this study, to enhance the accuracy and precision of U-Pb titanite ages we used MKED1 standards for crosscalibration to date the age of titanite.

In this paper, we describe two types of titanite in the Sin Quyen deposit and report the precise LA-ICP-MS U-Pb ages. The age dataset reveals that titanite has formed in two different hydrothermal stages. We propose that the REE ore was formed prior to Fe oxide and Cu sulfide ore formation in the Sin Quyen deposit. These ages possibly clarify the ore-forming time and are helpful in solving the remaining problems related to the whole metallogenic province. We also favor a temporal link between the multiple stages of mineralization in the Sin Quyen deposit and the formation of the Ailao shan-Phan Si Pan copper belt in the western Yangtze Block of China.

2. Sin Quyen deposit geology and mineralization

The Sin Quyen Cu-Fe-Au-REE deposit is situated adjacent to the Red River Fault zone and belongs to the Phan Si Pan (PSP) belt in northern Vietnam (Figure 1). The PSP belt separates the South China and Indochina tectonic plates and has complex tectonic and magmatic histories. The Sin Quyen deposit contains 52.8 Mt ore with 0.91 wt.% Cu, 0.7 wt.% LREE (La, Ce, Pr, and Nd), and 0.44 g/t Au (Ta, 1975; McLean, 2001). Recent drillings down to -550 m in depth have proven reserves of over 90 Mt ore with an average grade of 0.9 wt.% Cu (Pham, 2015). The mining district is divided into two areas by the Ngoi Phat River, which are the Eastern and Western mining areas. Seventeen lenticular and sheet-like orebodies occur along the horizon of host rocks (Figure 2). These orebodies are commonly deformed and fragmented due to the strain in the Song Hong zone. Orebodies are hosted in the gneiss, micaschist, and marble of the upper Sin Ouven Formation. The ore occurs mainly as massive or banded bodies, 50÷600 m in length, 5÷100 m in width, and vertically extends from 50÷400 m. Locally, the chalcopyrite-quartz veins vary in width from tens of centimeters to a few meters and dip at various angles to the northeast. Ore minerals include chalcopyrite, magnetite, pyrrhotite, allanite, gold, and pyrite. The alteration is dominated by skarn-like rocks, consisting of 30% pyroxene, 30% hessonitegrossularite garnet, 10% allanite, 6% calcite, 5% epidote, 5% quartz, and 5% amphibole with minor apatite and titanite.

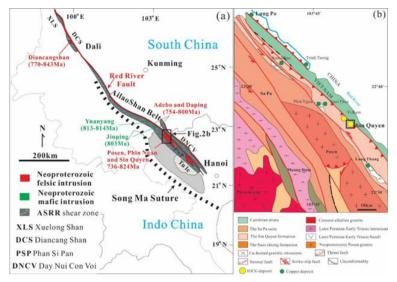


Figure 1. (a) Simplified tectonic map shows the study area relative to northwestern Vietnam and southwestern China; (b) geological map of the Sin Quyen-Lung Po belt shows the spatial distribution of Fe-Cu-Au deposits (after Tran et al., 2016).

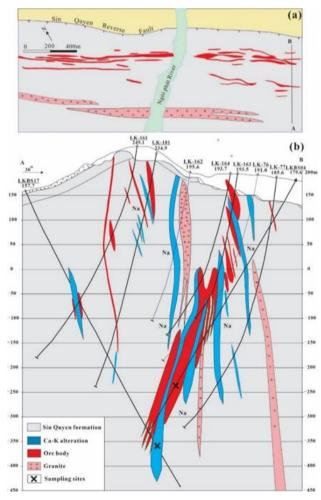


Figure 2. (a) Simplified geological map of the Sin Quyen deposit (modified from Ta, 1975; Pham, 2015); (b) the cross-section shows the shape and distribution of orebodies.

The intergrown between allanite and garnet suggests that the skarn-like alteration was synchronous with the REE mineralization (Ngo et al., 2020).

3. Titanite dating

3.1. Sample description

Two samples from the drill hole LK30, at 492 and 505m respectively, were collected for this study (Figures 3 a, c). The first sample taken from the Ca alteration (Figure 3a) consists of hornblende (30%), allanite (25%), titanite (20%), epidote (7%), fluorapatite (5%), biotite (5%), plagioclase (3%) and minor chalcopyrite (Figure 3b). Therefore, this episode is considered the stage of REE-only mineralization formation in the Sin Ouven deposit. This episode is interpreted as the REE-only mineralization of episode 1. The second sample taken from the K alteration (Figure 3c) consists of magnetite (40%), chalcopyrite (15%), biotite (15%), epidote (5%), plagioclase (5%), titanite (3%), allanite (3%), hornblende (3%), and minor quartz and pyrrhotite (Figure 3d). Thus, this episode is considered the stage of Fe-Cu mineralization formation in the Sin Quyen deposit.

Thin section petrographic analysis has identified two types of titanite in the Sin Quyen deposit. Type 1 titanite (Ttn₁) occurs as euhedral to subhedral crystals that are $0.5 \div 2$ mm in diameter and are closely associated with amphibole and allanite (Figure 3b). Observation of petrographic images reveals that some type 1 grains also have core-rim textures, with the primary titanite being replaced by the secondary varieties, whereas type 2 titanite (Ttn₂) occurs as homogeneous, small grains closely associated with magnetite (Figure 3d).

3.2. Analytical techniques

Type 1 titanite from the thin section of the first sample was used for in situ ICP-MS U-Pb isotopic analysis while type 2 titanite in the second sample was handpicked after heavy-liquid and magnetic separation before being mounted in a 2.5 cm puck for the in situ ICP-MS U-Pb isotopic analysis. Before analysis, back-scattered electron (BSE) images of titanite were used to further characterize the shape and internal texture of titanite. BSE images were acquired using an FEI Quanta200 environmental scanning electron microscope (SEM) fitted with an energy dispersive spectrometry (EDS) system operated




Figure 3. (a) Photography of the first sample taken from a depth of 492 m; (b) thin section petrographic study of the first sample, showing titanite (type 1) and allanite grains associated with hornblende and less amount of late epidote; (c) photography of the second sample taken from the depth of 505 m; (d): thin section petrographic study of the second sample show titanite (type 2) of small size forms with magnetite and biotite in the second mineralization event. Abbreviations: Aln-allanite; Ttn-titanite; Hbl: hornblende; Epi-epidote; Bt-biotite; Qz-quartz; Mag-magnetite.

at 20 kV, 20 nA, and a working distance of 11.5 mm. Cathodoluminescence (CL) was used to guide analytical spot selection for U-Pb dating and CL images were undertaken from a carbon-coated disk using a JEOL IXA-8100 polished environmental scanning electron microscope instrument and a MonoCL detector to characterize grain size and internal structure. U-Pb dating was analyzed using an Agilent 7700x ICP-MS apparatus equipped with a GeoLas 2005 laser-ablation system with a DUV 193 nm ArFexcimer laser at the State Key Laboratory of Geological Processes and Mineral Resources (GPMR), China University of Geosciences, Wuhan, The detailed analytical procedures and data reduction method have been fully described by Spandler et al. (2016). A spot size of 32 µm was used for all analyses. The internal standard isotope used for data reduction was ⁴³Ca which was previously measured by EPMA analysis. NIST SRM610 was used as a bracketing external standard (Spandler et al., 2016). The laser fluence on the sample was set to 5 J/cm^2 , repetition rate of 10 Hz. These conditions were selected after

extensive testing to maximize analytical sensitivity while maintaining titanite ablation with minimal down-hole elemental fractionation. Each set of 3 analyses was followed by one measurement of MKED1 and NIST SRM 610 to calibrate the geochemical and isotopic analyses. The MKED1 standard derives from the Elaine Dorothy Cu-Au-REE deposit in Mount Isa Inlier, Queensland, Australia. Concordia diagrams and ²⁰⁶Pb/²³⁸U weighted mean calculations of titanite were made using Isoplot/Ex_ver3 (Ludwig, 2003).

4. Results and Discussion

The U-Pb ages for the two types of titanite are summarized in Tables 1 and 2 and the Concordia diagrams are shown in (Figure 4). Thirteen spot analyses on the 5 titanites grain of type 1 yield concordant U-Pb ages with a weighted mean $^{206}Pb/^{238}U$ age of 873 ± 12 Ma (n=13, MSWD = 0.026). Twelve spot analyses on the 12 titanite grains of type 2 yield concordant U-Pb ages with a weighted mean $^{206}Pb/^{238}U$ age of 844 ±12 Ma (n=12, MSWD = 0.03).

| Spot | U | Pb | ²⁰⁶ Pb/ ²³⁸ U | | ²⁰⁶ Pb/ ²³⁸ U | | Conc |
|---------|-----|------|-------------------------------------|-------|-------------------------------------|----|------|
| | ppm | ppm | Ratio | 1σ | Age (Ma) | 1σ | (%) |
| X474-1 | 163 | 1.30 | 0.144 | 0.003 | 872 | 22 | 99 |
| X474-2 | 148 | 0.00 | 0.144 | 0.003 | 869 | 22 | 99 |
| X474-3 | 113 | 0.29 | 0.145 | 0.004 | 877 | 23 | 98 |
| X474-4 | 173 | 2.36 | 0.143 | 0.003 | 867 | 22 | 99 |
| X474-5 | 139 | 1.31 | 0.145 | 0.004 | 877 | 22 | 99 |
| X474-6 | 136 | 2.43 | 0.145 | 0.004 | 877 | 22 | 99 |
| X474-7 | 108 | 1.13 | 0.145 | 0.004 | 873 | 22 | 99 |
| X474-8 | 115 | 1.90 | 0.144 | 0.004 | 872 | 22 | 88 |
| X474-9 | 206 | 0.00 | 0.143 | 0.003 | 867 | 21 | 98 |
| X474-10 | 248 | 0.02 | 0.145 | 0.003 | 876 | 21 | 99 |
| X474-11 | 438 | 2.66 | 0.145 | 0.003 | 873 | 21 | 99 |
| X474-12 | 146 | 1.37 | 0.145 | 0.004 | 874 | 22 | 99 |
| X474-13 | 129 | 1.02 | 0.145 | 0.004 | 876 | 22 | 99 |

Table 1. In situ LA-ICP-MS U-Pb ages of the type 1 titanite in the Sin Quyen deposit.

Table 2. In situ LA-ICP-MS U-Pb ages of the type 2 titanite in the Sin Quyen deposit.

| Spot | U | Pb | ²⁰⁶ Pb/ ²³⁸ U | | ²⁰⁶ Pb/ ²³⁸ U | | Conc |
|--------|-----|-----|-------------------------------------|-------|-------------------------------------|----|------|
| | ppm | ppm | Ratio | 1σ | Age (Ma) | 1σ | (%) |
| X505-1 | 355 | 2.3 | 0.140 | 0.004 | 845 | 22 | 99 |
| X505-2 | 573 | 3.3 | 0.140 | 0.004 | 844 | 21 | 99 |
| X505-3 | 446 | 1.4 | 0.140 | 0.004 | 843 | 21 | 99 |
| X505-4 | 239 | 0.8 | 0.140 | 0.004 | 845 | 21 | 99 |

| X505-5 | 308 | 1.7 | 0.140 | 0.004 | 845 | 20 | 99 |
|---------|-----|-----|-------|-------|-----|----|----|
| X505-6 | 399 | 1.8 | 0.140 | 0.004 | 842 | 21 | 99 |
| X505-7 | 308 | 0.1 | 0.140 | 0.004 | 846 | 21 | 99 |
| X505-8 | 277 | 1.2 | 0.140 | 0.004 | 844 | 21 | 99 |
| X505-9 | 336 | 1.2 | 0.140 | 0.004 | 845 | 21 | 99 |
| X505-10 | 335 | 1.2 | 0.140 | 0.004 | 843 | 21 | 99 |
| X505-11 | 418 | 1.5 | 0.140 | 0.004 | 843 | 21 | 99 |
| X505-12 | 442 | 2.2 | 0.140 | 0.004 | 844 | 21 | 99 |
| | | | | | | | |

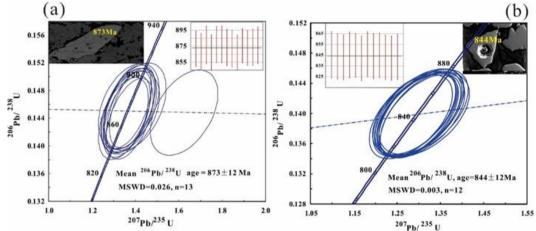


Figure 4. (a) Concordia diagram of U-Pb dating results for titanite 1 and (b) Concordia diagram of U-Pb dating results for titanite 2.

Our U-Pb titanite dates, together with previously reported data, provide robust evidence for the multiple nature of hydrothermal mineralization at the Sin Quyen deposit. Our new titanite U-Pb ages reveal two hydrothermal events in the Sin Quyen deposit at ~880 Ma and respectively. ~840 Ma, The Ttn₁ have indistinguishable U-Pb ages of 873±12 Ma, and the titanite 1 is generated with allanite, the dominant REE mineral, which is interpreted as the age of the early, REE-only mineralization of episode 1 (Figure 3b). The Ttn₂ have consistent U-Pb ages of 844±12 Ma, these ages are reproducible within analytical uncertainties and consistent with U-Pb ages of hydrothermal zircon and monazite (841±12 Ma and 836±18 Ma) reported by Li et al. (2018). The titanite 2 is associated with Fe-Cu mineralization and thus the U-Pb age of 844±12 Ma represents the timing of Fe-Cu mineralization (Figure 3d). Collectively, the titanite U-Pb ages presented here, together with previous zircon and monazite U-Pb data (Li et al., 2018), substantiate two episodes of hydrothermal mineralization events at the Sin Quyen deposit. This suggests that bulk-mineral geochronology is

unlikely to provide the true ages of hydrothermal mineralization for the deposit that has undergone several stages of hydrothermal fluid flux. In situ, titanite dating is helpful for a better understanding of the chemical evolution of mineralization in geological time. It is noted that these ages correlate well with the regional tectono-thermal event, the Neoproterozoic longlived subduction in the western Yangtze Block (Zhao et al., 2008; Cai et al., 2014; 2015). Furthermore, these age data also imply that the Neoproterozoic hydrothermal events along the Ailaoshan-Phan Si Pan belt have important potential for REE mineralization.

5. Conclusion

Our study highlights the importance of accurate and precise in situ age dating of mineral deposits for understanding ore genesis or genetic relations with regional tectono-thermal events. Two types of titanite formed in two different stages can be selected to determine the ages of the two ore-forming episodes. Episode 1 is dominated by intense Ca alteration and associated REE-only mineralization. Episode 2 includes pre-ore Na alteration, syn-ore Ca-Fe, and K-Fe alteration with associated IOCG mineralization. New titanite U-Pb dating results provide precise constraints on the timing and evolution of REE and Fe-Cu-Au mineralization at ~880 Ma and ~840 Ma, respectively.

It is recommended that the formation of the Sin Quyen deposit involve multiple mineralization or hydrothermal events. These results place important constraints on the onset timing of Fe-Cu-Au mineralization along the Ailao Shan-Phan Si Pan belt which is known as a series of Fe-Cu-Au polymetallic deposits in Southwest China. In addition, the Ailao Shan-Phan Si Pan belt probably has some places where rare earth mineralization has not yet been discovered. If so, Neoproterozoic intrusions in this belt are important targets for REE exploration.

Acknowledgments

We would like to thank Mr. Hong Manh Phan from Vinacomin Mineral Holding Corporation for his help during the fieldwork. Great thanks are extended to Dr. Truong Xuan Le from Hanoi University of Mining and Geology, and anonymous reviewers are greatly appreciated for their constructive reviews. This study was supported by project B2022-MDA-15.

Contribution of authors

Dac Xuan Ngo, Son Hai Trinh, Tin Duc Quach, Hung The Khuong - conception, design of the study, and drafting of the manuscript; Thu Thi Le, Thoa Thi Hoang, Giang Hoang Phan - acquisition of data; Dac Xuan Ngo, Hung The Khuong analysis and interpretation of data.

References

- Barton, M. D. (2014). Iron Oxide (Cu-Au-REE-P-Ag-U-Co) Systems. *Treatise on Geochemistry* 2nd Edition, 515-541.
- Cai, Y., Wang, Y., Cawood, P. A., Fan, W., Liu, H., Xing, X., & Zhang, Y. (2014). Neoproterozoic subduction along the Ailaoshan zone, South China: Geochronological and geochemical evidence from amphibolite. *Precambrian Research*, 245, 13-28.
- Cai, Y. F., Wang, Y. J., Cawood, P. A., Zhang, Y. Z.,

Zhang, A. (2015). Neoproterozoic crustal growth of the Southern Yangtze Block: Geochemical and zircon U-Pb geochronological and Lu-Hf isotopic evidence of Neoproterozoic diorite from the Ailaoshan zone. *Precambrian Research, 266*, 137-149.

- Frost, B. R., Chamberlain, K. R., Schumacher, J. C. (2001). Sphene (titanite): phase relations and role as a geochronometer. *Chemical Geology*, *172*(1-2), 131-148.
- Li, X. C., Zhou, M. F., Chen, W. T., Zhao, X. F., Tran, M. D. (2018). Uranium-lead dating of hydrothermal zircon and monazite from the Sin Quyen Fe-Cu-REE-Au-(U) deposit, northwestern Vietnam. *Miner. Deposita* 53(3), 399-416.
- Li, J. W., Deng, X. D., Zhou, M. F., Liu, Y. S., Zhao, X. F., Guo, J. L. (2010). Laser ablation ICP-MS titanite U-Th-Pb dating of hydrothermal ore deposits: a case study of the Tonglushan Cu-Fe-Au skarn deposit, SE Hubei Province, China. *Chemical Geology*, 270(1-4), 56-67.
- Ludwig, K. R. (2003). User's manual for IsoPlot 3.0. A geochronological toolkit for Microsoft Excel, 71. Berkeley Geochronology Center Special Publications 4, 1-75.
- Mclean, R. N. (2001). The Sin Quyen iron oxidecopper-gold-rare earth oxide mineralization of North Vietnam, In: Porter, T.M. (Ed.), *Hydrothermal iron oxide copper-gold & related deposits: A global perspective*, 2, 293-301.
- Ngo, X. D., Zhao, X. F., Tran, T. H., Deng, X. D., & Li, J. W. (2020). Two episodes of REEs mineralization at the Sin Quyen IOCG deposit, NW Vietnam. *Ore Geology Reviews*, 125, 103676.
- Pham, Q. D. (2015). Exploration report on no. 3 and no. 7 ore bodies of the Sin Quyen deposit, Lao Cai province. *Archival Mag. of Natl. Geol. Dept. of Vietnam*, pp. 1-85 (in Vietnamese).
- Spandler, C., Hammerli, J., Sha, P., Hilbert-Wolf, H., Hu, Y., Roberts, E., Schmitz, M. (2016).MKED1: A new titanite standard for in situ analysis of Sm-Nd isotopes and U-Pb

geochronology. Chemical Geology, 425, 110-126.

- Storey, C. D., Jeffries, T. E., Smith, M. (2006). Common lead-corrected laser ablation ICP MS U-Pb systematics and geochronology of titanite. *Chemical Geology*, 227(1-2), 37-52.
- Ta, V. D. (1975). The Geological Report on Detailed Exploration of the Sin Quyen Copper Deposit. *General Department of Geology and Minerals of Vietnam*, pp. 1-518 (in Vietnamese).
- Tran, M. D., Liu, J. L., Li, X. C., Dang, M. C. (2016). Geology, Fluid Inclusion and Isotopic Study of the Neoproterozoic Suoi Thau Copper Deposit, Northwest Vietnam. *Acta Geologica Sinica-English Edition.* 90(3), 913-927.
- Zhao, X. F., Zhou, M. F., Li, J. W., W u, F. Y. (2008). Association of Neoproterozoic A- and Itype granites in South China: Implications for generation of A-type granites in a subduction-related environment. *Chemical Geology*, 257(1-2), 1-15.